Activity Guide



GREAT FOR ANY CLASSROOM AND ALL LEARNERS!

Key Ideas and Details:

CCSS.ELA-LITERACY.RL.K.1

With prompting and support, ask and answer questions about key details in a text.

CCSS.ELA-LITERACY.RL.K.2

With prompting and support, retell familiar stories, including key details.

CCSS.ELA-LITERACY.RL.K.3

With prompting and support, identify characters, settings, and major events in a story.

Craft and Structure:

CCSS.ELA-LITERACY.RL.K.4

Ask and answer questions about unknown words in a text.

CCSS.ELA-LITERACY.RL.K.5

Recognize common types of texts (e.g., storybooks, poems).

CCSS.ELA-LITERACY.RL.K.6

With prompting and support, name the author and illustrator of a story and define the role of each in telling the story.

Integration of Knowledge and Ideas:

CCSS.ELA-LITERACY.RL.K.7

With prompting and support, describe the relationship between illustrations and the story in which they appear (e.g., what moment in a story an illustration depicts).

CCSS.ELA-LITERACY.RL.K.9

With prompting and support, compare and contrast the adventures and experiences of characters in familiar stories.

Range of Reading and Level of Text Complexity:

CCSS.ELA-LITERACY.RL.K.10

Actively engage in group reading activities with purpose and understanding.

Text Types and Purposes:

CCSS.ELA-LITERACY.W.K.1

Use a combination of drawing, dictating, and writing to compose opinion pieces in which they tell a reader the topic or the name of the book they are writing about and state an opinion or preference about the topic or book (e.g., *My favorite book is...*).

Print Concepts:

CCSS.ELA-LITERACY.RF.K.1.D

Recognize and name all upper- and lowercase letters of the alphabet.

Phonics and Word Recognition

CCSS.ELA-LITERACY.RF.K.3.A

Demonstrate basic knowledge of one-to-one letter-sound correspondences by producing the primary sound or many of the most frequent sounds for each consonant

CCSS.ELA-LITERACY.RF.K.3.C

Read common high-frequency words by sight (e.g., the, of, to, you, she, my, is, are, do, does).

Fluency:

CCSS.ELA-LITERACY.RF.K.4

Read emergent-reader texts with purpose and understanding.

Kindergarten Common Core Standards

1st Grade Common Core Standards

Key Ideas and Details:

CCSS.ELA-LITERACY.RL.1.1

Ask and answer questions about key details in a text.

CCSS.ELA-LITERACY.RL.1.2

Retell stories, including key details, and demonstrate understanding of their central message or lesson.

CCSS.ELA-LITERACY.RL.1.3

Describe characters, settings, and major events in a story, using key details.

Integration of Knowledge and Ideas:

CCSS.ELA-LITERACY.RL.1.7

Use illustrations and details in a story to describe its characters, setting, or events.

Text Types and Purposes:

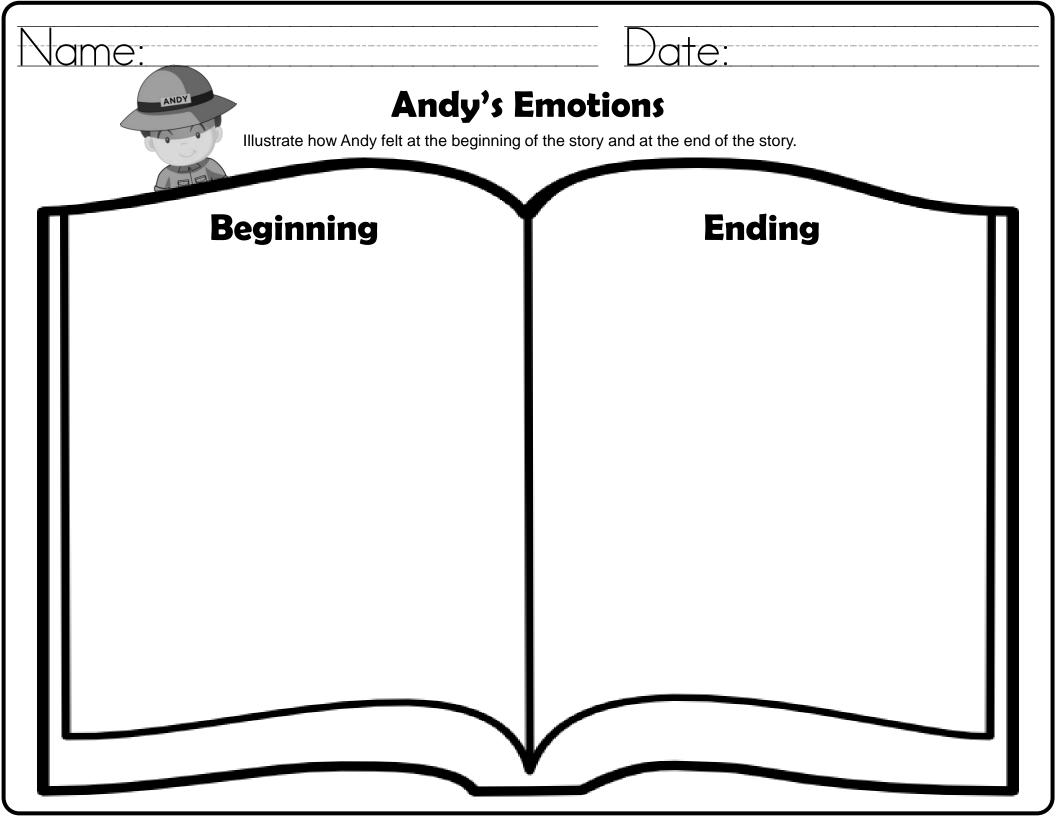
CCSS.ELA-LITERACY.W.1.1

Write opinion pieces in which they introduce the topic or name the book they are writing about, state an opinion, supply a reason for the opinion, and provide some sense of closure.



Name:	 Date:	
Andy was lost and found	ranger. What would you do if you were lost?	


Name:	Date:
Directions: In the first box draw a picture of what	of what Andy did when he was lost and in the second box draw a at you would do if you became lost.
Andy	Me

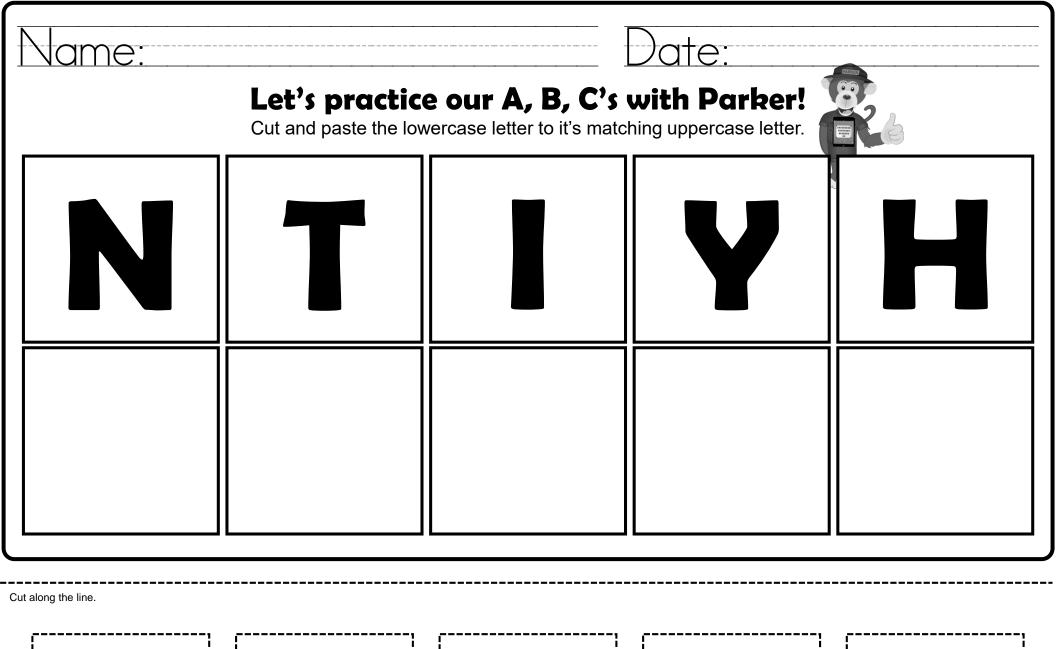



Name:			Date:	
Let's practice our A, B, C's with Parker! Cut and paste the lowercase letter to it's matching uppercase letter.				
A	B			
Cut along the line.	·,	,	,	
			_	

c de b a

Vame:	Let's practice our A, B, C' Cut and paste the lowercase letter to it's m				
ut along the line.		<u> </u>	[<u> </u>	







Name:			Date	2.	
Let's practice our VOWELS with Parker! Cut and paste the lowercase letter to it's matching uppercase letter.					
A					
Cut along the line.				·	·

i a u e o

Name:		Date:	
	What's the Write in the missing letter at	beginning? the beginning of the names.	
ndy	<u> </u>	iley	udson
<u>ammy</u>	arker	<u>——II Y</u>	IVIrs. alsh

Name:	What's the Write in the missing letter at	beginning? the beginning of the names.	
ndy	<u>eo</u>	iley	udson
			BONUS draw a picture of yourself and write your name.
ammy	arker		

Name:		Date:	
	Crazy for Char Illustrate three characters from		
	Who is your favorite	character?	16

Name:	Date:		
	Crazy for Characters! Illustrate three characters from the story.		
	Who is your favorite character?	16	
	hanacten is		

No	me:		Date:		
	Crazy for	Characters!	Illustrate four character	s from the story.	8
No	me:		Date:		
No	me: Crazy for	Characters!	Date:	s from the story.	
No	me: Crazy for	Characters!	Date:	s from the story.	
No	me: Crazy for	Characters!	Date:	s from the story.	
No	Crazy for	Characters!	Date:	s from the story.	

Name:	Date:	
	READY, SETTING, GO! Illustrate one of the settings from the story.	

NG, GO! Illustrate the three settings from the story.	READY, SETTI
	1
 NG, GO! Illustrate the three settings from the story.	READY, SETTI
	1 !
Date: NG, GO! Illustrate the three settings from the story.	Name: READY, SETTI

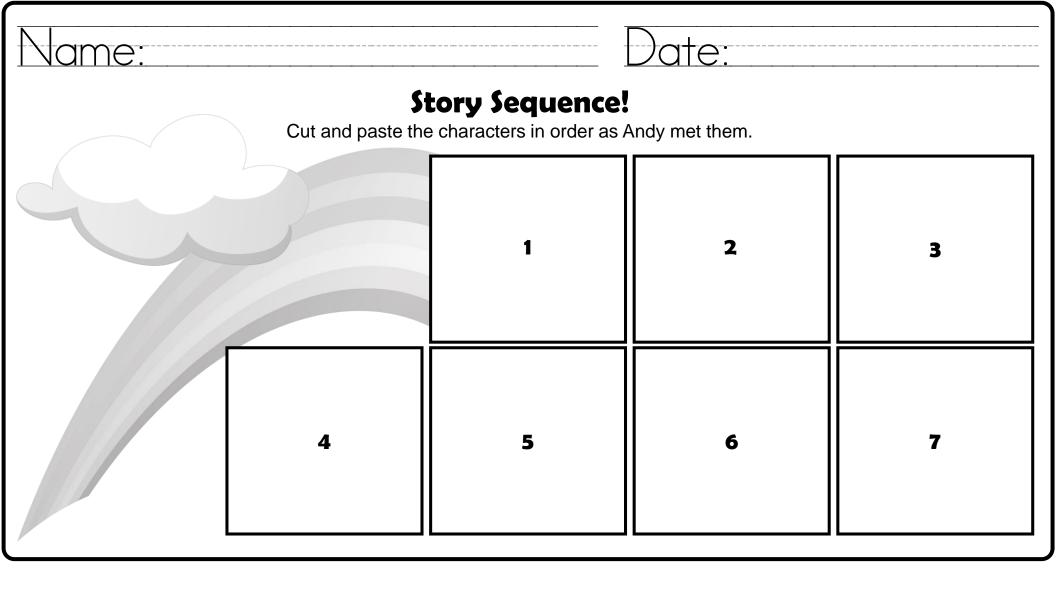


- Who are the characters?
- What is the setting?
- What is the problem?
- What is the solution?
- What was your favorite part?
- ROLL AGAIN!





- Who are the characters?
 - What is the setting?
 - What is the problem?
 - What is the solution?
 - What was your favorite part?
 - ROLL AGAIN!





Cut along the line.













Silly Sequences!

Use these character cut outs on the corresponding page to sequence the story.



Silly Sequences!

Use these character cut outs on the corresponding page to sequence the story.





Silly Sequences!

Use the character cut outs and place them in story order as Andy met them.


BONUS: While placing the characters tell a friend about that part in the story.



Silly Sequences!

Use the character cut outs and place them in story order as Andy met them.

Use the character cut outs to complete the patterns on the corresponding pages.



Use the character cut outs to complete the patterns.



















Use the character cut outs to complete the patterns.

















Use the character cut outs to complete the patterns.




Use the character cut outs to create your won pattern below.

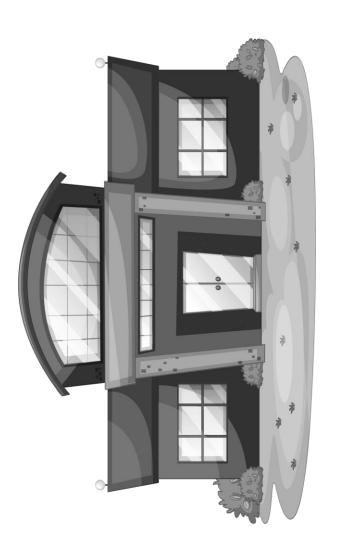


Emergent Reader

Directions: Print each page, cut in half and staple to create mini books for each student.

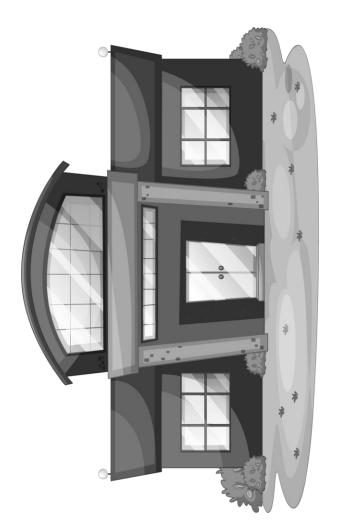


Andy's Friends





Practice the sight word 'am'


Andy's Friends




Practice the sight word 'am'









I am Riley.




I am Riley.




Lam Parker



cam Parker



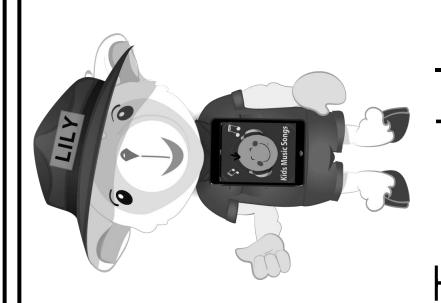
I am Sammy.




Lam Sammy




I am Lily;



Lam Lily



udson.



Lam Hudson

Nam	ne:					Date	•		
C	ount the nu	NKEY umber of Pa	arker faces	in each rov	W	PARKER	PARKER	PARKER	
				PARKER	PARKER	PARKER	PARKER	PARKER	
	PARKER	PARKER	PARKER	PARKER	PARKER	PARKER	PARKER	PARKER	
			PARKER	PARKER	PARKER	PARKER	PARKER	PARKER	
PARKER	PARKER	PARKER	PARKER	PARKER	PARKER	PARKER	PARKER	PARKER	

Name:		Date	•		
MONKEY MATH! Count the number of Parker faces in a row and write the number in the box.			PARKER	PARKER	
	PARKER	PARKER	PARKER	PARKER	
PARKER PARKER	PARKER	PARKER	PARKER	PARKER	
PARKER	PARKER	PARKER	PARKER	PARKER	
PARKER PARKER PARKER	PARKER	PARKER	PARKER	PARKER	


Vame:			ate:	
Blu	Heli uebee Pals love to help. W	pful Pals! /hat is one way you	u can help someone?	

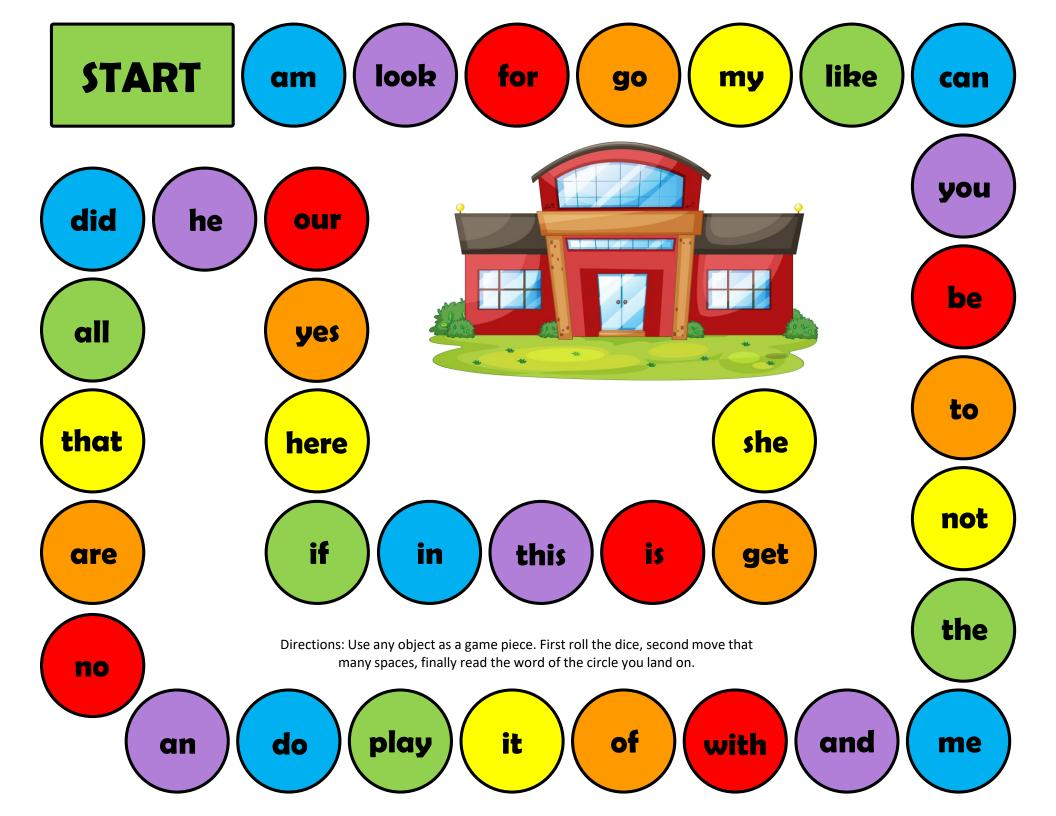
Name:		Date:	
	Helpfu	ıl Pals!	P
	Bluebee Pals love to help. Draw four	different ways you can help someone.	
			K
			F

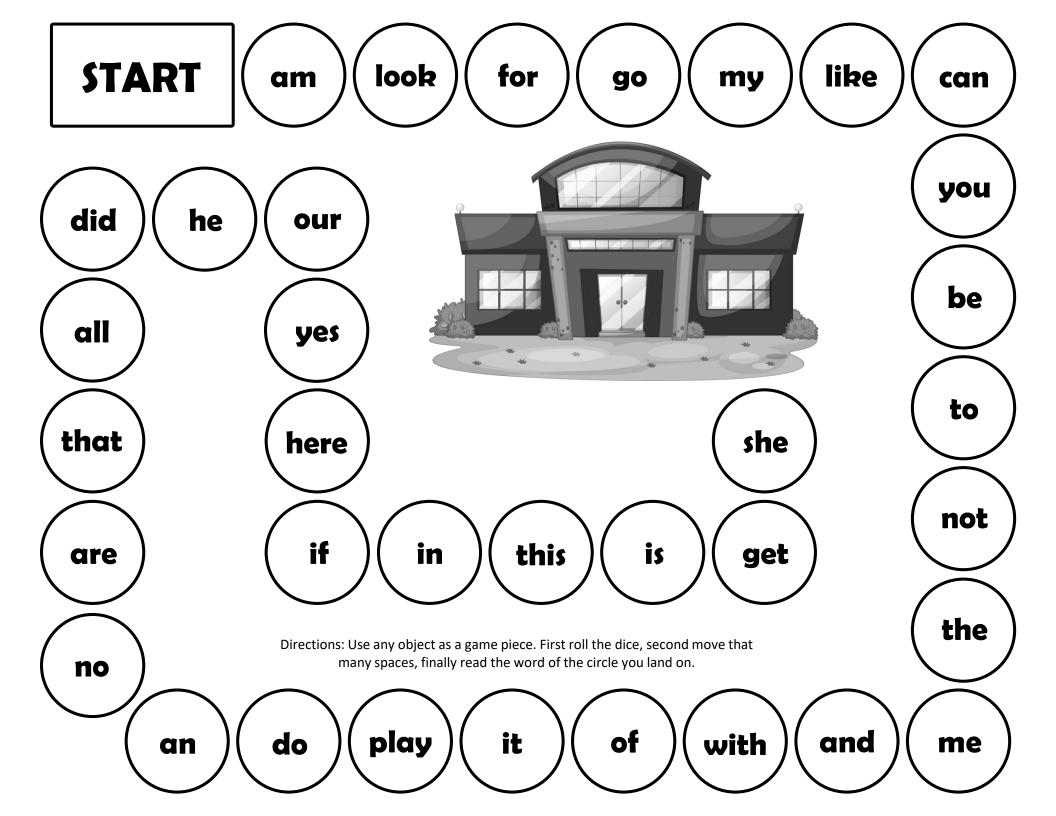
Name:	Date:	RILEY
Hel	lpful Pals!	
Bluebee Pals love to help. Illustrate		can help someone.

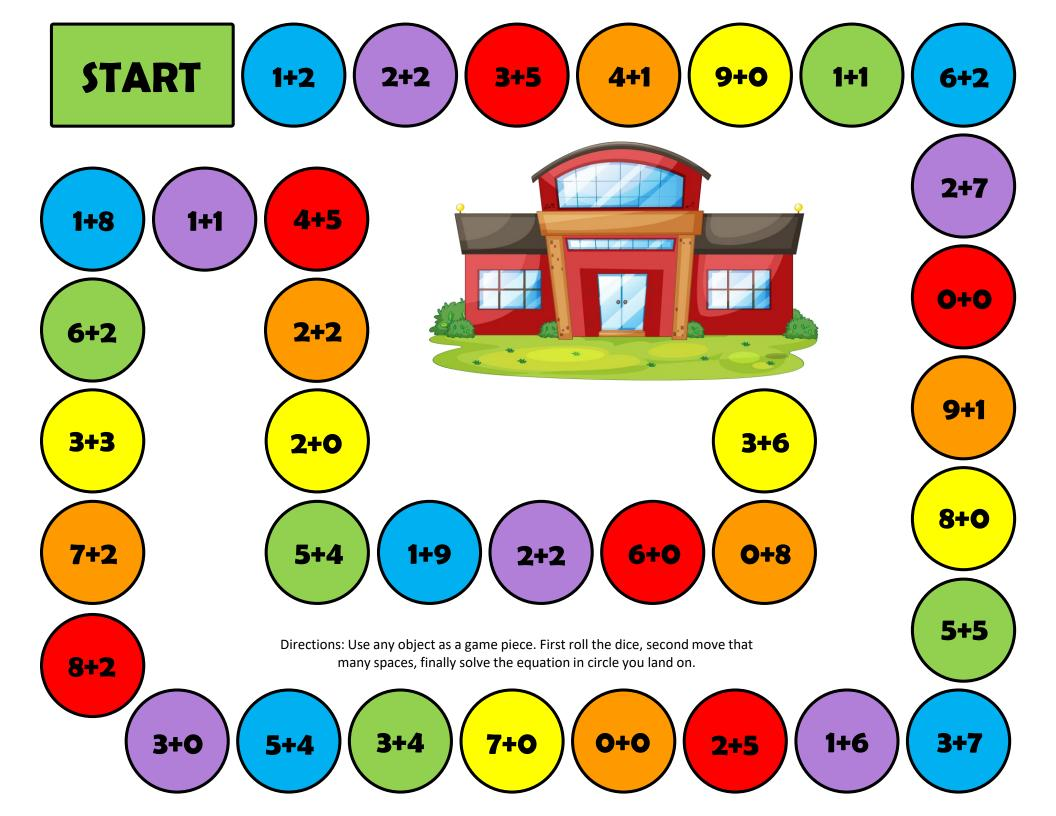
Vame:	Date:
	Sara loves snacks! Sara loves carrots. Draw what snack you like to eat.















Name:	Date:	
	Cool Colors! Megan likes blue! Write and illustrate about your favorite color.	
\		/
		J

V	Vame: Date:			
	Cool Colors! Read the color word and color the shape inside the box the correct color.			
	orange	red	blue	
	purple	green	yellow	



Colors with Andy


Directions:

Cut along the dotted lines.

While one on one with a student use one of the cut outs of Andy and have the student place him into the correct color box on the next page.

Colors with Andy

Listen as a teacher says a color then place Andy in that color box.



Name:	Date:		
Trace the line to help the B	Trace the Trail! Trace the line to help the Bluebee Pals get to the school.		
HUDSON AND AND AND AND AND AND AND AND AND AN			

Name:	Date:
Trace the line to help the Blueb	
SAMMY	
PARKER	

What sound do the Bluebee animal Pals say?

Point to a Bluebee Pal and say the animal sound.



Name:

Date:

Follow the Leader!

Complete the following as the directions are read aloud.

- 1. Draw a circle around the lion.
- 2. Draw a green line under the zebra.
- 3. Draw a box around the monkey.
- 4. Write your name above the bear.

- 5. Draw a house around the dog.
- 6. Color the lamb purple.
- 7. Draw a sun above the first Bluebee Pal.
- 8. Draw a circle around all of the characters.













Name:	Follow the Listen to the directions to help Lea	
	1. Color the triangle brown.	5. Draw two clouds in the sky.
	2. Color the square yellow	6. Write the number 3 on the house.
	3. Draw a tree on the left of the house.	7. Add grass to the picture.
	4. Draw a sun above the house.	8. Draw yourself and a friend in the picture.

Name:	Date:
Follow the	Leader!
Listen to the directions to help Li	ily complete three pictures.
1. Point to the first box.	5. Draw a picture of your friend in the same box.
2. Draw and color a tree in the first box.	6. Point to the middle box.
3. Point to the last box.	7. Draw a circle and triangle in the middle box.
4. In the last box write a friend's name.	8. Color the circle and triangle blue.

Bluebee Pals take time to calm down!



1. STOP

2. BREATH


3. THINK




Every Emotion!

Use the emotion cut outs with the corresponding next page.

Cut out each face and place one on Andy's face to express how you are feeling. Then tell a friend why you feel that way.







Every Emotion!

surprised happy

sad

loved

angry

silly

even

worried

concerned

Thank you for choosing Buebee Pas

